
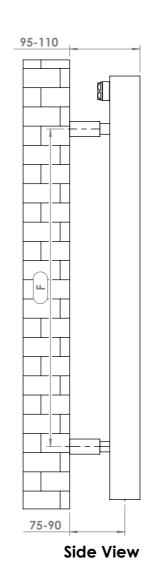

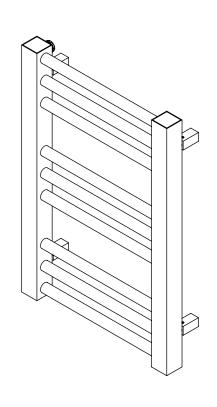
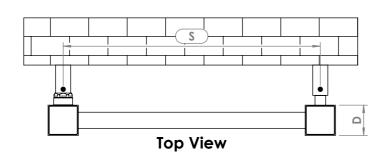
ZENITH



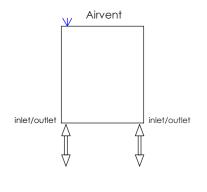








Plumbing Position:



Vertical mount
All Dimensions are in mm
Max.Working Pressure: 10 Bar
Max.Working Temperature: 95° C
Inlet / Outlet : 1/2" BSP
Fuel : E/H/D

Manufacturing Tolerance : - 5 mm

					•	
PRODUCT CODE	Height	Length	Depth	Pipe Centres	Bracket Centres	
	Н	L	D	С	F	S
	mm	mm	mm	mm	mm	mm
ZEN64	560	380	40	340	420	340
ZEN105	1000	480	40	440	860	440

Installation Accessories:

