

## Leaf<sup>™</sup> Above-counter Bathroom Sink K-2530

## **Features**

- Fireclay.
- Above-counter.
- Basin with gently-upturned curves.
- With overflow and overflow cover.
- No faucet holes; requires wall- or counter-mount faucet.
- 23-5/8" (600 mm) x 15" (381 mm)



Codes/Standards ASME A112.19.2/CSA B45.1

**KOHLER® One-Year Limited Warranty** See website for detailed warranty information.

## **Available Color/Finishes**

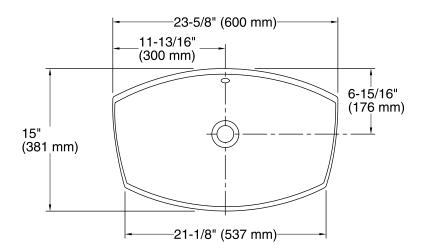
Color tiles intended for reference only.

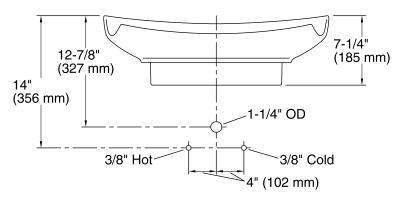
Color	Code	Description
	0	White
	96	Biscuit
	47	Almond

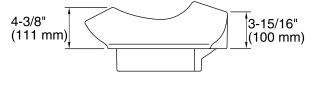




# Leaf<sup>™</sup> Above-counter Bathroom Sink K-2530







## **Technical Information**

All product dimensions are nominal.

Bowl configuration: Single Installation: Vessel

Bowl area: Length: 23" (584 mm)

Width: 13-3/4" (349 mm)

Water depth: 1-15/16" (49 mm)

Drain hole: 1-11/16" (43 mm)

Template: 1095093-7, required, included

### **Notes**

Install this product according to the installation instructions.

